RETEKESS

Features

 The product requires a powered output device (speaker, amplifier, mixer) for use. (Please be sure that the receiving unit is connected to the output device via a microphone jack or auxiliary jack)

2. The 2.4G wireless microphone using the ID code of encrypted digital transmission technology, modulation/demodulation process using the full digital. Perfect exterior design, good acoustic sound transmission, with a clear voice, strong anti-interference; completely solve the traditional wireless microphone channeling frequency interference.

3.Automatic match, Wireless Headset Microphone for 40 meters transmitting range.

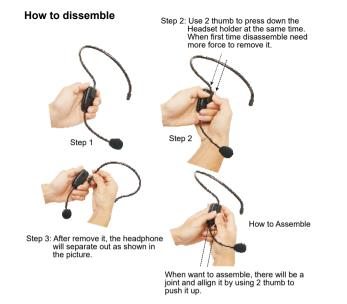
Product overview



Instruction Manual

 Turn on the transmitter, a blue LED will start blinking and then turn on the receiver. The pairing process take about 2 seconds to complete. If the pairing is complete, the blue LED on both receiver and transmitter will always stay on. Next plug in the receiver into the amplifier or any audio devices.

2. When using it, if the LED light start blinking rapidly it means that the devices is running out of battery and remember to charge it. In charging mode, the LED will stay on red color. If charging is complete the red LED light will turn off. Note: When the device is turn on, It will auto detect and connect automatically.



How To Wear Wireless Microphone



If the volume is low, take off the cotton on the wireless microphone and check the hole on it. The hole need to face to the mouth and the distance about 1.5cm.

RF ENERGY EXPOSURE AND PRODUCT SAFETY GUIDE



Before using this radio, read this guide which contains important operating instructions for safe usage and RF energy awareness and control for compliance with applicable standards and regulations.

This radio uses electromagnetic energy in the radio frequency (RF) spectrum to provide communications between two or more users over a distance. RF energy, which when used improperly, can cause biological damage.

All Retekess radios are designed, manufactured, and tested to ensure they meet government-established RF exposure levels. In addition, manufacturers also recommend specific operating instructions to users of the radios. These instructions are important because they inform users about RF energy exposure and provide simple procedures on how to control it.

Please refer to the following websites for more information on what RF energy exposure is and how to control your exposure to assure compliance with established RF exposure limits: http://www.who.int/en/

Local Government Regulations

When radios are used as a consequence of employment, the Local Government Regulations requires users to be fully aware of and able to control their exposure to meet occupational requirements. Exposure awareness can be facilitated by the use of a product label directing users to specific user awareness information. Your Retekess radio has a RF Exposure Product Label. Also, your Retekess user manual, or separate safety booklet includes information and operating instructions required to control your RF exposure and to satisfy compliance requirements.

Radio License (if appropriate)

Governments keep the radios in classification, business radios operate on radio frequencies that are regulated by the local radio management departments (FCC, ISED, OFCOM, ANFR, BFTK, Bundesnetzagentur...).To transmit on these frequencies, you are required to have a license issued by them. The detailed classification and the use of your radios, please contact the local government radio management departments. Use of this radio outside the country where it was intended to be distributed is subject to government regulations and may be prohibited.

Unauthorized modification and adjustment

Changes or modifications not expressly approved by the party responsible for compliance may void the user's authority granted by the local government radio management departments to operate this radio and should not be made. To comply with the corresponding requirements, transmitter adjustments should be made only

TT123 2.4G Wireless Microphone User Manual

by or under the supervision of a person certified as technically qualified to perform transmitter maintenance and repairs in the private land mobile and fixed services as certified by an organization representative of the user of those services. Replacement of any transmitter component (crystal, semiconductor, etc.) not authorized by the local government radio management departments equipment a uthorization for this radio could violate the rules.

FCC Requirements:

- This device complies with part 15 of the FCC Rules. Operation is subject to the following two conditions:
- (1) This device may not cause harmful interference, and
- (2) this device must accept any interference received, including interference that may cause undesired operation.
- This equipment has been tested and found to comply with the limits for a Class B digital device, pursuant to Part 15 of the FCC Rules. These limits are designed to provide reasonable protection against harmful interference in a residential installation.

This equipment generates uses and can radiate radio frequency energy and, if not installed and used in accordance with the instructions, may cause harmful interference to radio communications. However, there is no guarantee that interference will not occur in a particular installation. If this equipment does cause harmful interference to radio or television reception, which can be determined by turning the equipment off and on, the user is encouraged to try to correct the interference by one or more

of the following measures:

- Reorient or relocate the receiving antenna.
- Increase the separation between the equipment and receiver.
- Connect the equipment into an outlet on a circuit different from that to which the receiver is connected.
- Consult the dealer or an experienced radio/TV technician for help.

CE Requirements:

- (Simple EU declaration of conformity) Henan Eshow Electronic Commerce Co.,Ltd declares that the radio equipment type is in compliance with the essential requirements and other relevant provisions of RED Directive 2014/53/EU and the ROHS Directive 2011/65/EU and the WEEE Directive 2012/19/EU; the full text of the EU declaration of conformity is available at the following internet address: www.retekess.com.
- Disposal

The crossed-out wheeled-bin symbol on your product, literature, or packaging reminds you that in the European Union, all electrical and electronic products, batteries, and accumulators (rechargeable batteries) must be taken to designated collection locations at the end of their working life. Do not dispose of these products as unsorted municipal waste. Dispose of them according to the laws in your area.



IC Requirements:

Licence-exempt radio apparatus

This device contains licence-exempt transmitter(s)/receiver(s) that comply with Innovation, Science and Economic Development Canada's licence-exempt RSS(s). Operation is subject to the following two conditions:

This device may not cause interference.

(2) This device must accept any interference, including interference that may cause undesired operation of the device.

Le présent appareil est conforme aux CNR d'Industrie Canada applicables aux appareils radio exempts de licence. L'exploitation est autorisée aux deux conditions suivantes :

l'appareil ne doit pas produire de brouillage;

(2) l'utilisateur de l'appareil doit accepter tout brouillage radioélectrique subi, même si le brouillage est susceptible d'en compromettre le fonctionnement.

RF Exposure Information

 DO NOT operate the radio without a proper antenna attached, as this may damage the radio and may also cause you to exceed RF exposure limits. A proper antenna is the antenna supplied with this radio by the manufacturer or an antenna specifically authorized by the manufacturer for use with this radio, and the antenna gain shall not exceed the specified gain by the manufacturer declared.

 DO NOT transmit for more than 50% of total radio use time, more than 50% of the time can cause RF exposure compliance requirements to be exceeded.

 During transmissions, your radio generates RF energy that can possibly cause interference with other devices or systems. To avoid such interference, turn off the radio in areas where signs are posted to do so.

 The device complies with RF specifications when the device used at 5mm from your body. Third-party belt-clips, holsters, and similar accessories used by this device should not contain any metallic components. Body-worn accessories that do not meet these requirements may not comply with RF exposure requirements and should be avoided

• DO NOT operate the transmitter in areas that are sensitive to electromagnetic radiation such as hospitals, aircraft, and blasting sites.

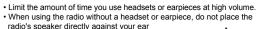
Avoid Choking Hazard



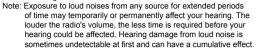
Small Parts, Not for children under 3 years.

Protect your hearing:

 Use the lowest volume necessary to do your job. Turn up the volume only if you are in noisy surroundings. Turn down the volume before adding headset or earpiece.



 Use careful with the earphone maybe possible excessive é sound pressure from earphones and headphones can WARNING cause hearing loss



Avoid Burns



Antenna Do not use any portable radio that has a damaged antenna. If a damaged antenna comes into contact with the skin when the radio is in use, a minor burn can result.

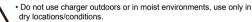
Batteries (If appropriate) WARNING

 When the conductive material such as jewelry, keys or chains touch exposed terminals of the batteries, may complete an electrical circuit (short circuit the battery) and become hot to cause bodily injury such as burns. Exercise care in handling any battery, particularly when placing it inside a pocket, purse or other container with metal objects Long transmission

. When the transceiver is used for long transmissions, the radiator and chassis will become hot.

Safety Operation

Forbid



 Do not disassemble the charger, that may result in risk of electrical shock or fire.

 Do not operate the charger if it has been broken or damaged in any wav.

. Do not place a portable radio in the area over an air bag or in the air bag deployment area. The radio may be propelled with great force and cause serious injury to occupants of the vehicle when the air bag inflates.

To reduce risk

- Pull by the plug rather than the cord when disconnecting the charger.
- Unplug the charger from the AC outlet before attempting any maintenance or cleaning.
- Contact Retekess for assistance regarding repairs and service.
- The adapter shall be installed near the equipment and shall be easily accessible

 Risk of explosion if battery is replaced by an incorrect type. Dispose of used batteries according to the instructions. Adapter shall be installed near the equipment and shall be easily accessible.

- The plug considered as disconnect device of adapter.



Approved Accessories



guidelines and may violate regulations. visit the following website: http://www.Retekess.com





Henan Eshow Electronic Commerce Co., Ltd Add: 7/F. Sanijang Building, No.170 Nanyang Road, Huiji District, Zhengzhou, Henan, China Facebook: facebook.com/Retekess E-mail: support@retekess.com Web: www.retekess.com



MADE IN CHINA





The operating temperature of the EUT can't exceed the specified

 This radio meets the RF exposure guidelines when used with the Retekess accessories supplied or designated for the product. Use of other accessories may not ensure compliance with the RF exposure

· For a list of Retekess-approved accessories for your radio model,

RETEKESS

Guarantee

| Model Number: |
|-------------------|
| Serial Number: |
| Purchasing Date: |
| Dealer: |
| Telephone: |
| User's Name: |
| Telephone: |
| Country: |
| Address: |
| |
| Post Code: Email: |

Remarks

- 1. This guarantee card should be kept by the user, no replacement if lost.
- Most new products carry a two-year manufacture's warranty from the date of purchase.
- 3. The user can get warranty and after-sales service as below:
- · Contact the seller where you buy.
- Products Repaired by Our Local Repair Center
- 4. For warranty service, you will need to provide a receipt proof of purchase from the actual seller for verification

Exclusions from Warranty Coverage:

- 1. To any product damaged by accident.
- 2. In the event of misuse or abuse of the product or as a result of unauthorized alterations or
- If hte serial number has been altered, defaced, or removed.